YASKAWA

MACHINE CONTROL PRODUCTS

RETHINK WHAT'S POSSIBLE

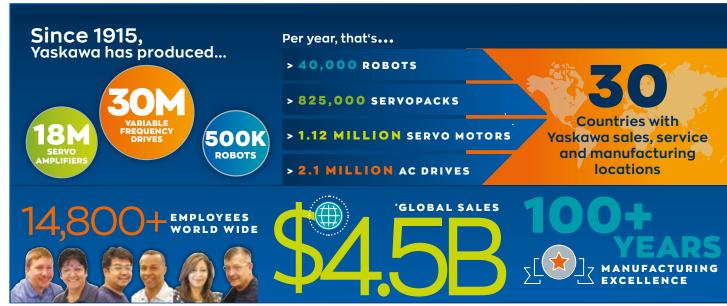


YASKAWA MACHINE CONTROL

RETHINK WHAT'S POSSIBLE







*Based on 2021 reported sales. For reference only.

Today's machine builders and equipment users face unique challenges, with limited resources and tight deadlines.

Your success depends on suppliers with the right products, the expertise in applying them and a commitment to supporting them in the field.



SOLVING PROBLEMS IS IN OUR DNA

We embrace the toughest challenges to solve the biggest problems.

Dedication to engineering and innovation is what makes us different.

GLOBAL OVERVIEW

World leader in automation, drive technology and robotics

YASKAWA GLOBAL LOCATIONS



NORTH/SOUTH AMERICA

- United States
- Canada
- Brazil
- Mexico

EUROPE/AFRICA/ MIDDLE EAST

- Germany
- U.K.
- Italy
- France
- Spain
- Finland
- Netherlands Sweden
 - Slovenia
 - Czech
 - Republic
 - Poland
 - Turkey
- Israel Norway
 - South Africa

ASIA/PACIFIC/ OCEANA

- Japan
- Indonesia

Australia

- China
- Vietnam Malaysis
- Korea Taiwan
- India
- Singapore
- Thailand

PRODUCTS THAT PERFORM

You no longer need to settle for "good enough".

MOTIONWORKS® IEC

SOFTWARE

CONTROL

VFD

ROBOTICS

IEC 61131-3 programming environment that enables programmers to take advantage of Ladder Logic, Structured Text and Function Block Diagrams

YASKAWA COMPASS™

Graphical user software package applicable to multiple applications in additive manufacturing, shape cutting, machine tool and robotics.

MP3300IEC CONTROLLER

Integrate Yaskawa's powerful motion engine with MotionWorks IEC to achieve Singular Control, the ability to program 1 to 62 axes of servos, VFDs and/or robots from one programming environment.

SIGMA SERIES SERVO SYSTEMS

Rotary, Linear and Direct Drive servos from 3 W to 55 kW offer advanced features, including Tuning-less Mode, vibration suppression, ripple and friction compensation and advanced functional safety

VARIABLE FREQUENCY DRIVES

Yaskawa drives offer simple motor setup with highly flexible network communications, embedded functional safety, no-power programming and mobile device connectivity with our DriveWizard mobile app

YASKAWA SLIO **%**

The most effective, modern decentralized I/O systems available, providing exceptional usability in an extremely compact and functional design.

HMI PRODUCTS

Yaskawa smartPanel and Panel PC solutions monitor and interact with your machine easily and reliably.

ROBOTICS

Yaskawa offers articulated, delta, SCARA and collaborative packaging robot models compatible with simple-to integrate robot controllers, as well as our MotionWorks IEC programming environment.



SOLUTION















CONTROLLER HARDWARE/SOFTWARE

MP3300IEC/MOTIONWORKS IEC

Easy for you. Consistent for everyone.



Multi-Axis Machine Controller

A single MP3300iec machine controller can operate gantries, robots, servo and stepper axes, VFDs, G-code machining equipment - any motion device necessary to implement the latest advances in hybrid manufacturing.











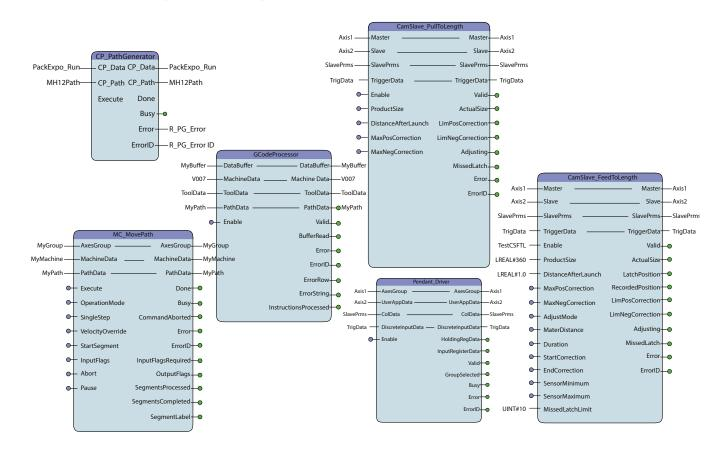








IEC 61131-3 Programming Environment



MotionWorks IEC was built on the conventional tools that automation professionals already know and trust.

STANDARDIZED PROGRAMMING

5 language options increase program predictability and re-usability: Ladder, Function Block, Structure Text, Sequential Function Chart, Instruction List

ROBOT SUPPORT

Plug-and-play configuration and control of articulated, SCARA and delta robots, as well as custom robot mechanisms

CUSTOM KINEMATICS

Allow users to create and configure their own custom robotic mechanisms, significantly simplifying the process of specifying everyday motion

TANGENT AXIS FOLLOWING

Enhances the ability of automated shape cutting equipment to smoothly follow complex contours

REUSABLE MOTION LIBRARIES

Draw from an extensive collection of automation logic developed by Yaskawa experts to accomplish common tasks, or import your own previously developed logic

CAMMING TOOLS

Includes a built-in cam tool to convert cam profiles and a variety of camming function blocks for customization

G-CODE EXECUTION

RS-274 G-code available with all Yaskawa kinematic libraries, allowing you to stream large G-code files from a host PC without excessive buffering

HMI TAGGING

Supports easy tagging of Yaskawa HMI products, as well as several other major HMI vendors

YASKAWA COMPASS

Your CNC Navigator





3D Printing and Additive Manufacturing



Laser, Plasma and Waterjet Cutting



Routing and Shape Cuttina

SIMPLE INTERFACE FOR NEW USERS, **EMPOWERMENT FOR EXPERTS**

Yaskawa Compass is a software solution for G-code applications that allows you to easily create and deploy a customized CNC front-end, while providing an interface to create advanced features to set your machine apart from the competition.

This integrated development and runtime software features a wide variety of pre-developed and ready-to-use plug-ins for CNC applications. View, edit and run G-code programs, monitor servo positions, edit tool offsets and view and clear alarms. Operate your machine, adjust the screen layout, change colors or add controls, all from within the same software environment.

Wherever your machine development process is headed, Compass will be a valuable tool for the journey.

G-CODE FROM A TO Z

Coupled with Yaskawa's MPiec Controllers, Compass is a powerful and flexible user interface for any machine that utilizes G-code. Features like axis readouts and streaming G-code displays are already built in. Customization is equally easy. OEMs can customize on screen features as well as adding custom G and M-codes specific to their process.



Powerful, Yet Easy to Use

SAVE TIME WITH BUILT-IN CONFIGURATIONS

Choose from a variety of pre-developed, ready-to-use plug-ins for 3D printers, routers and other popular machine types. Each configuration draws on Yaskawa's extensive experience in a broad range of applications.

SCREEN LAYOUT STAYS **NEAT AND ORGANIZED**

Compass is built around a dynamic fit-to-panel format, keeping screen elements always in good order, regardless of screen size, resolution, or aspect ratio.

PRE-MADE STYLE LIBRARY

Built-in library of images and colors establish a pleasing, professional look right from the start.

SIMPLE, QUICK COMMISSIONING

Easily customize the style to match your company's custom colors and logos, enhancing brand identity..



0

UNLIMITED FLEXIBILITY

Create and import your own proprietary C# plug-ins, limited only by your imagination. The plugin interface allows you to protect your company's valuable software assets and algorithms, without exposing them in PLC code.

PARTNER WITH YASKAWA

Partner up with the most capable team in machine automation. Yaskawa's automation experts are available as a resource, ready to help you create your ideal CNC solution.

SMARTPANEL

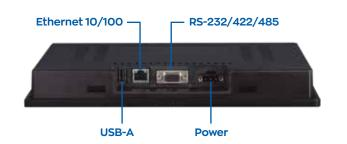
The smartest choice for usability, performance and connectivity to MPiec controllers

The slim design and rugged resistive touch screen of the smartPanel is perfect for the everyday industrial applications.

FEATURES

- ARM Cortex Processor
- Robust and durable-IP66 protection rating (front)
- Rugged resistive touchscreen
- Familiar WIndows system environment
- · Slim space saving profile
- PLCI communication with MP3300iec, MP2600iec, and Sigma-7Siec using native data types





MODELS AND SPECIFICATIONS

Model Number	H41-71A41-0	H71-71A41-0	HA1-71A41-0		
Display Size [In]	4.3 7 10				
Resolution [Pixel]	480x272 800x480 1024x600				
Touch Screen	Resistive				
Processor	ARM Cortex-A8 1GHz				
Interfaces	1x RS232/422/485; 1x USB-A; 1x Ethernet				
int. RFID Reader	-				
Work Memory [MB]	512				
Load Memory [GB]	4				
Card Slot	-				
Housing	Plastic				
Protection	Front: IP66 / Rear: IP20				
Operating System		Windows Embedded Compact	7		
Runtime		Movicon 11			

PANEL PC


Intelligent control and monitoring with PC performance

The latest performance features and a precise, responsive capacitive touchscreen combine in Panel PC to deliver outstanding usability in a small space.

FEATURES

- Intel Celeron Processor
- Large integrated work memory
- High resolution responsive capacitive touchscreen
- Familiar Windows system environment
- Numerous interfaces for every application need
- Fanless construction
- High-quality metal housing
- PLCI communication with MP3300iec, MP2600iec, and Sigma-7Siec using native data types





MODELS AND SPECIFICATIONS

Model Number	67	K-RRJO-EB		67P-RRJO-	ЕВ		67S-RRJO-EB
Display Size [in]		10.1 15.6				21.5	
Resolution [Pixel]	1280x800 1366x768		1920x1080				
Touch Screen	Capacitive						
Processor	Intel Celeron J1900 4 x 2.0 GHz						
Interfaces	2x Ethernet; 2x RS232/422/485 (SUB-D) 2x USB 2.0; 1x USB 3.0;		1x VGA;	1x Audio out			
Work Memory [MB]	2,048-4,096						
User Memory [MB]	2,048-16,384						
Card Slot	CFast						
Casing	Aluminium						
Protection	Front: IP65 / Rear: IP20						
Operating System		Windows Embedded Compact 7					
Runtime				Movicon	11		

INPUT/OUTPUT PRODUCTS

YASKAWA SLIO

Compact. Intelligent. Flexible.

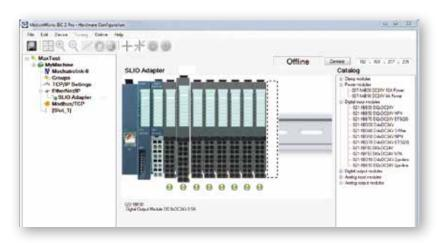


The SLIO system is designed to help you modularize and standardize, yet retain a sense of flexibility. SLIO can help reduce setup time and minimize user errors.

EASY WEB INTERFACE

SLIO diagnostic and status information is accessible through a web interface, linking a standard browser to any EtherNet/IP or Mechatrolink-III fieldbus module.





ONE-TOUCH HARDWARE CONFIGURATOR

SLIO puts an end to hours of tedious manual I/O configuration. The MotionWorks IEC SLIO Hardware Configurator sets up a complete I/O system with the touch of a single button.





HIGH SPEED BACKPLANE BUS


Achieve reaction times as fast as 20 microseconds with SLIO's high speed backplane bus. Connect as many as 64 modules at a time, while maintaining speeds up to 48 Mbit/s.

INSTALLER-FRIENDLY DESIGN

Engineered for error-free installation, SLIO can be installed by an average technician without consulting a machine designer or installation engineer.

- Easy, safe assembly with no tools required
- Staircase-shaped wiring level saves space, eases connection
- Clamp terminal assignment is clearly printed on each module
- · Labeling strips clearly indicate module function, replace easily after a reconfiguration





RECONFIGURE WITHOUT WIRING

Updating or amending a SLIO system is as easy as removing an existing module and snapping in a new one. System functions can be changed without removing the wiring from the contact block.

12

SIGMA SERIES SERVOPACKS

A smarter SERVOPACK to enhance productivity



We've packed 25 years of innovation and five generations of servo expertise into our Sigma Series tuning features.

Yaskawa equips each SERVOPACK with a suite of software commissioning and tuning tools, designed to achieve full functioning right out of the box.

This superior performance continues in spite of the vibration, resonance, friction and noise that a modern automated machine can dish out.



TUNING-LESS **FUNCTION**

Get Up and Running Immediately

The tuning-less function is automatically enabled from the moment you pull the amp out of the box. No tuning is required.

From Day One, this function automatically compensates for mismatches in load to rotor inertia up to 30:1..

SETTLING TIME



ADVANCED

Minimize Settling Time. **Maximize Smooth Motion**

Advanced auto tuning automatically adjusts nearly to cancel vibration, rippling,

AUTOTUNING

20 gain and filter parameters friction and resonance..

SETTLING TIME



TUNING

ONE PARAMETER

Precise User-Driven Adjustment

Improve your machine's performance even further with easy fine tuning adjustments that won't throw off your existing operating parameters.

SETTLING TIME



Eliminate effects that steal away performance

Unwanted mechanical effects rob a servo system of the quick, smooth and precise movement you need. Yaskawa SERVOPACKs are equipped with suppression features that automatically eliminate harmful artifacts.

VIBRATION

Machine vibrations are eliminated by Yaskawa Vibration Suppression, which samples your equipment's natural oscillations and uses compensating frequencies to cancel them out.



Without Vibration Suppression

exceptionally precise positioning.

COGGING



With Vibration Suppression

RESONANCE

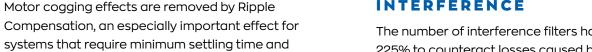
Sigma-7 SERVOPACKS have twice as many antiresonance filters to more effectively repress a servo system's natural medium-frequency resonances.

FRICTION

Coulomb friction and viscosity-related variables are effectively addressed by Friction Model Compensation, which effectively elicits smooth start-up action in low speed or high rigidity machines.

ELECTROMAGNETIC INTERFERENCE

The number of interference filters has been increased by 225% to counteract losses caused by data dropouts, EMI interference and artifacts from long cable runs.





SIGMA SERIES SERVOPACKS

Feature-packed for your machine



Choice of high-speed deterministic networks



- Used with our full line of IEC 61131-3 machine controllers
- Superior noise immunity in challenging industrial environments
- Retry function minimizes data drop-outs



Ether CAT.

- Adheres to CoE device profile (CiA402)
- Distributed clock for synchronized operation
- Variety of system architectures (cascade, line, star, ring)



WIDE RANGE

- 10 W to 55 kW
- 100-480 VAC operation.

SCALABLE AS NEEDS CHANGE

· Easy transition from single axis to dual axis model

SIMPLE COMMISIONIONG

• Automatic motor recognition simpliess configuration

ABSOLUTE FEEDBACK

- 20-Bit serial absolute encoder
- · Motor data stored in the encoder
- Battery-less encoder
- · Simplified cable design.

SECONDARY FEEDBACK OPTION (FULL CLOSED LOOP CONTROL)

- Close the position loop around a secondary feedback device near the load
- Helps eliminate the effects of mechanical compliance and thermal variances
- Delivers more precise control and improved machine performance

FUNCTIONAL SAFETY

- Safe Torque Off (STO) circuit standard in every SERVOPACK.
- Safety functions SS1 (Safe Stop 1), SS2 (Safe Stop 2) and SLS (Safe Limited Speed) with selection of optional safety module.

Variety of SERVOPACK products to fit your application

SGD7S



Single-Axis SERVOPACK

- 100 V, 200 V and 400 V operation
- 50 W 15 kW operating range
- · Control interface options:
- EtherCAT
- MECHATROLINK
- Analog

SGD7W



Dual-Axis SERVOPACK

- Control two servo axes with one SERVOPACK
- Lower cost, component count, less cabinet space
- 200 V or 400 V operation
- Regenerative power feature conserves energy

SIGMA-7SIEC



Single-Axis Controller

- Controller and SERVOPACK in one device
- IEC 61131-3 compatibility for predictable behavior
- Ethernet/IP, Modbus TCP/IP and OPC server connectivity
- Built-in web server

MP2600IEC



1.5-Axis Controller

- Controller and SERVOPACK in one device
- IEC 61131-3 compatibility for predictable behavior
- Scalability between single and multi-axis control
- EtherNet/IP, Modbus TCP connectivity
- · Built-in web server

SIGMALOGIC7



PLC-Ready SERVOPACK

- Add On Instructions (AOIs) for use with Rockwell PLCs
- Dual EtherNet/IP ports onboard
- Perform functions without learning new software
- Basic point to point moves, blended speed moves, homing, jogging, electronic gearing

ADVANCED NETWORK SAFETY



FSoE SERVOPACK

- Functional Safety over EtherCAT (FSoE)
- System certification to Safety Integrity Level 3 (PLe)
- Lower cost, component count, less cabinet space
- 16 supported safety functions

SIGMALOGIC7

Improve machine performance for PLC-based control





SigmaLogic7 SERVOPACKS add the superior performance and reliability of a Yaskawa servo system to your PLC-based machine without leaving the familiar programming environment of your existing PLC.

Utilize Yaskawa-written, Yaskawatested add-on instructions (AOIs) in RSLogix5000 software, with a ControlLogix or CompactLogix PLC.

MOTION SEQUENCING WITH AOIS

Perform functions including point-to-point and blended moves, jogging and homing

- Use direct commands or 200-point configurable sequence table
- Utilize extra 7 inputs and 3 outputs on SigmaLogic7
 SERVOPACK
- Use LogicWorks software to download sequence and configuration data

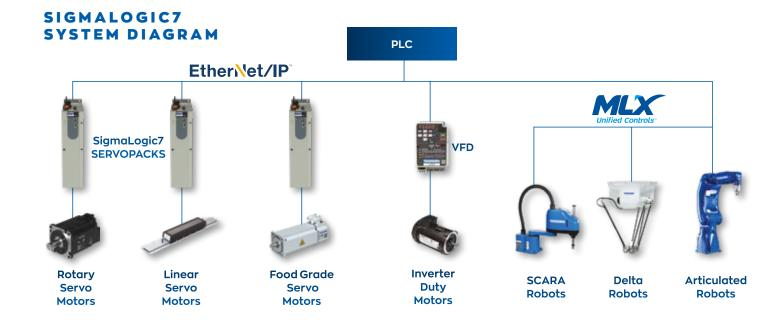
YASKAWA AOIS

- Created for full compatibility with all CompactLogix and ControlLogix PLCs using RSLogix5000 software v17 and above
- Named to be familiar to Rockwell users
- Right-click instruction help available for all instructions in the PLC programming environment
- · Sample program available in RSLogix5000



- Software utility to create individual move profiles and sequencing for the application
- Upload/download sequence table and configuration data to/from LogicWorks™
- Embedded monitoring and test functions

We've done the heavy lifting to make Integration of Yaskawa servo, robotic and variable frequency drive components simple and effortless for your PLC programming environment.



Extend system performance and reliability with additional Yaskawa PLC tools

ROBOTICS

Yaskawa's **MLX Unified Controls**™ software option:

- Enables robot programming in a standard PLC environment
- Provides control without a separate piece of hardware

VARIABLE FREQUENCY DRIVES

- Tag Generator: Easily create a tag file that can be imported into Logix Designer/RSLogix 5000
- Faceplates: Import faceplates to access commonly used parameters and monitors
- AOIs: Import our library of AOI using Yaskawa EtherNet/IP option

BUILT-IN SINGLE AXIS CONTROL

Single and 1.5 axis controller options



SIGMA-7SIEC SINGLE-AXIS
CONTROL OPTION

I/O FEATURES

- 7 digital inputs
- 4 digital outputs



You wouldn't guess from their trim size that Yaskawa has packed a single-axis motion controller and a world class SERVOPACK into a space slimmer than most normal servo amps occupy.

That means less crowding in control cabinets, plus the easy familiarity of IEC 61131-3 programming.

Both of these SERVOPACKs provide a compact, all-in-one servo/controller package with the following features:

- IEC 61131-3 standard programming environment with PLCopen function blocks for motion control
- Self-tuning, anti-vibration and other high performance, easy-to-implement servo control features
- Ethernet/IP, Modbus TCP/IP and OPC server provide connectivity to PLCs, HMIs, SCADA, MES and ERP
- Scaleability with the multi-axis MP3300iec controller via common MotionWorks IEC programming environment
- Web server that allows for maintenance diagnostics and troubleshooting



MP2600IEC 1.5-AXIS CONTROL OPTION

I/O FEATURES

- 15 digital inputs
- 11 digital outputs
- 1 analog input
- 1 analog output
- 1 external encoder input
- 1 external encoder latch

INTEGRATED NETWORK SAFETY

400V EtherCAT SERVOPACK with Advanced Safety Option Module for Functional Safety over EtherCAT (FSoE)

Yaskawa's FSoE SERVOPACKS are capable of achieving PLe (equivalent to SIL3), which is suited for:

- · Machines where serious injuries are possible,
- Frequency to exposure is long and/or frequent
- · Possibility of avoiding injury is scarcely possible



BENEFITS

- · Cut down your engineering hours with simplified electrical designs
- · Slash your commissioning time with fewer cables to wire and test during your assembly process
- · Shorten your BOM and reduce machine cost by eliminating safety relays and using fewer cables
- · Condense your electrical cabinet footprint with fewer components to install
- · Simplify your safety logic with user-friendly software
- System certification to Safety Integrity Level 3 (PLe)

SAFETY FUNCTIONS SUPPORTED

- Safe Torque Off (STO)
- Safe Stop 1-r (SS1-r)
- Safe Stop 2-r (SS2-r)
- Safely Limited Speed (SLS)
- Safe Speed Range (SLR)
- Safely Limited Position (SLP)
- Safely Limited Torque (SLT)
- Safe CAM (SCA)

22

- Safe Operating Stop (SOS)
- Safe Stop 1-t (SS1-t):
- Safe Stop 2-t (SS2-t)
- Safely Limited Acceleration (SLA)
- Safe Direction (SDA)
- Safely Limited Increment (SLI)
- Safe Motor Temperature (SMT)
- Safe Speed Monitor (SSM)

Up to 10 Safety Functions per SERVOPACK can be configured simultaneously

THE NEW SOLUTION: **NETWORKED SAFETY**




Ether CAT.

EtherCAT Master **EtherCAT**

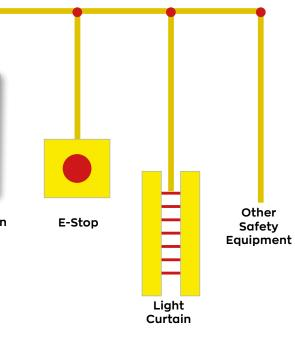
Safety Master



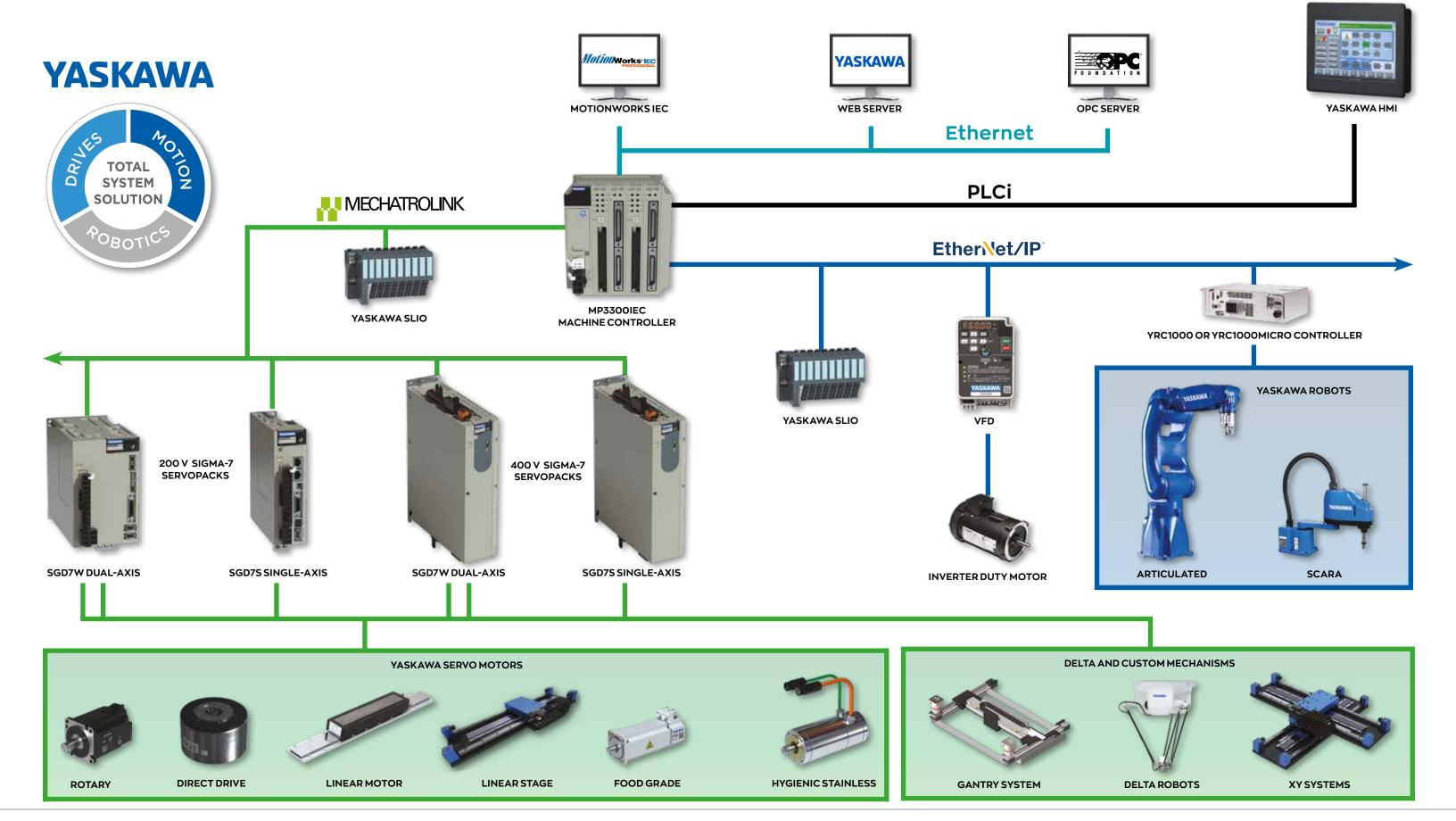
400V FSoE SERVOPACKS + Advanced Safety Option



400V Sigma Series Servo Motors




SYSTEM CONFIGURATION



SERVO MOTORS

SIGMA SERIES SERVO MOTORS

Packed with performance



MORE TORQUE IN LESS SPACE

- Yaskawa's segmented stator core design and automated winding techniques pack nearly twice the copper into the stator gap, for much more torque output from every square millimeter of space
- Encapsulated windings prevent shorts between windings, improving heat dissipation
- Precise machining is used to minimize the air gap between rotor magnets and stator windings, for higher running torque and reduced cogging torque
- By reducing the space taken up by the end turns of the winding, overall motor length is significantly reduced
- Neodymium-Iron-Boron rotor magnets optimize flux density in the motor

BATTERYLESS ABSOLUTE ENCODER

- Simplifies wiring in control panels
- No concerns about losing rotational data if battery runs out.
- · No need to stock batteries



ELIMINATE MECHANICAL BREAKDOWNS

Simplify your machine's design, decrease part counts and cut assembly time by replacing mechanical linkages with reliable, flexible servo control.

- Designed to accommodate up to a 30:1 inertia mismatch
- Reduce gearbox size, or eliminate gearboxes altogether
- Eliminate maintenance points in machinery and improve safety



7 SIGMA ADVANTAGES

The latest generation of Sigma Series servo motors offer power, precision and reliability unmatched by anything in the automation industry.

Better still, the newest Sigma-7 motors are completely compatible with Yaskawa's industry-leading Sigma-5 products. An easy replacement can lead to an instant boost in machine productivity.

- 20% more compact in size, for an easier fit in more applications
- 16 times better resolution radically improves positional accuracy
- Nearly double the bandwidth yields faster speed, more throughput
- New thermal sensors detect application problems before they affect motor life
- Withstands ambient temperatures to 60 °C for reliable performance in extreme environments
- High-altitude friendly with full function assured at elevations of 2000 m and above
- IP67 rated for total protection against dust and the effects of water immersion to a depth of 1 m

DIRECT DRIVE MOTORS

Boost the quality of your design

Direct drive motor technology provides a host of improvements in the quality of a machine's design.

- · Less audible noise
- Reduced maintenance of mechanical transmissions
- · Overall efficiency and performance increased, leading to lower long-term cost



SGM7E (Coreless, Inner Rotor)

Ideal for smooth movement without speed fluctuations.

- · Built-in 24-bit encoder
- Low cogging with a coreless system provides smooth operation free from speed variations.



SGM7F (With Core, Inner Rotor)

Ideal for applications that require downsizing and shorter cycle time.

- Built-in 24-, 22- & 20-bit encoder
- Compact design with small rotor diameter
- High-speed, high frequency positioning
- Low inertia / low heat generation



SGM7D (With Core, Outer Rotor)

Ideal for high torque, high precision and high rigidity.

- · Built-in 24-bit encoder
- High allowable load moment of inertia ratio for large loads
- Large center aperture provides more space for wiring
- High rigidity

LINEAR MOTORS

Eliminate the effects of mechanical linkages

Yaskawa offers a full range of linear servo motors designed to handle the most demanding applications.

Yaskawa linear servo motors replace the backlash, friction, inertia and wear of mechanical linkages with smooth, precise, high performance linear motion in a compact footprint.


All Yaskawa linear motors offer plug-and-play connection with Sigma-7 and Sigma-5 series SERVOPACK amplifiers, using automatic motor recognition and serial encoder technology to make implementation trouble free.



SGLG (Coreless)

Smooth linear motion with an ironless design that eliminates motor cogging.

- 200 V windings
- 40 to 3000 N of peak force
- Standard and high force magnetic ways
- Zero cogging reduces force ripple



SGLF2 (Iron-Core)

Second generation iron core design that delivers high force and speed in a compact form.

- 200 V or 400 V windings
- 135 to 7560 N of peak force
- 5 m/s peak speed



SGLT (Dual Magnet Iron-Core)

An iron core design featuring dual magnets, producing high output in a compact footprint.

- 200 V or 400 V windings
- 380 to 7500 N of peak force
- 5 m/s peak speed
- Very little cogging

REDUCE DOWNTIME

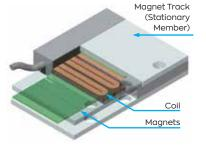
By eliminating gear reduction and creating a direct coupling to the machine load, direct drive motors simplify your machine's design. Eliminating transmission components leads to fewer breakdowns and long-term reliability you can trust.

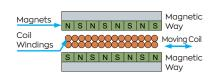
REDUCE SIZE AND COST

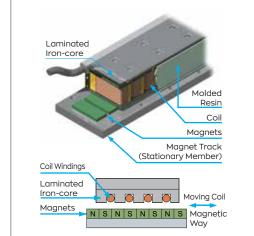
Directly coupling a compact direct drive servo motor to your machine load will save physical space, which can lead to a more compact machine. When precision gearheads and other transmission components are gone, the cost of your machine will go down as well.

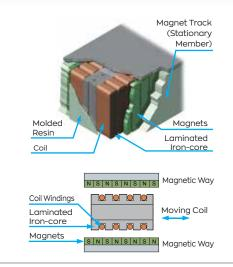
INCREASE PERFORMANCE

Direct drive motors get rid of the inefficiencies caused by mechanical transmission components that wear over time. Say goodbye to mechanical backlash as well. As compliance is reduced, the responsiveness of the servo system can be dramatically improved.









SERVO MOTORS

30

SIGMA TRACII

Ready to run, turnkey linear stages

Built-to-order and fully tested. Bolt it down, connect it up and enjoy world class linear motion immediately.

FASTER MOTION, FASTER TIME TO MARKET

Need precise, high speed and repeatable linear motion, without the time-consuming process of designing your own linear stages?


Use Yaskawa's motion engineering expertise to spare your overworked engineers the effort of specifying, designing and sourcing components, assembly jigs and test equipment.

Our expertly designed, manufactured and tested mechatronic solutions give your machine a faster time to market and your engineering team more time to innovate.


COMPLETE LINEAR MOTION SOLUTION

Each component in Sigma Trac II is fully assembled and tested:

- Coil and magnets
- Bearings
- Encoder
- Cables
- Cable management
- Optional bellows
- · Optional X-Y mounting kit



Simply provide a flat mounting surface and bolt on your payload!



IMPROVE MACHINE PERFORMANCE

Minimize cycle times and maximize productivity with speeds up to 5m/s and peak force output up to 5040 N.

REPEATABILITY

Coupling the load directly to the motor and encoder yields positioning repeatability of $\pm 2 \, \mu m$.

WIDE RANGE OF SIZES

With six motor sizes and 24 base lengths, there is a linear stage for nearly any application. Stages are available for use with 100 V, 200 V, or 400 V power.

RELIABILITY

We've eliminate gears, belts and screws, resulting in a 10 million double-stroke design life

ABSOLUTE ENCODER FEEDBACK

Simplifies wiring and requires no homing routines, even after removing power from the equipment

ZERO MAINTENANCE

Integrated bearing lubrication technology for longterm maintenance-free operation.

CABLE MANAGEMENT

Carefully controlling cable flex maximizes cable life. Use additional space in the cable carrier for cables and hoses to your payload

BELLOWS

Optional bellows protect magnets and encoder scale from dust, loose debris and the occasional dropped tool



SERVO MOTOR PORTFOLIO

STANDARD ROTARY

The world's largest manufacturer of servo motors brings 25 years of design innovation into each Sigma-7 rotary servo. Choose from a wide range of sizes, speeds and torque ratings, then add an amplifier and an MPiec controller to create a complete motion automation system.

100/200 V Servo Motors					
Low I	nertia	Mediur	n Inertia		
-			0		
SGMMV	3 W - 30 W	SGM7P	100 W - 1.5 kW		
	G		6		
SGM7A	50 W - 7 kW	SGM7J	50 W - 750 W		
			0		
		SGM7G	300 W - 15 kW		

	400 V Ser	vo Motors	
Low I	nertia	Mediur	n Inertia
	G		C
SGM7A	200W-7kW	SGM7J	200 W - 1.5 kW
		Ì	C
		SGM7G	450 W - 15 kW
		4	
		SGMVV*	22 kW - 55 kW

^{*} SGMVV large capacity servo motors are compatible only with large capacity Sigma-5 SERVOPACKS.



Control Interface Options: EtherCAT, MECHATROLINK, Analog (Analog 100 V SERVOPACKs available from 50-400W)



Control Interface Options: EtherCAT, MECHATROLINK

DIRECT DRIVE ROTARY

Direct drive products save space, eliminate backlash and cut component costs, adding extra mechanical strength to stiffen dynamic applications.



	SERVO	PACKs	
1 A	xis	2 A	xis
SGD7S	50W - 15 kW	SGD7W	200 W-1 kW per axis

Control Interface Options: EtherCAT, MECHATROLINK, Analog

DIRECT DRIVE LINEAR

Maximum speed and acceleration for linear motion. Choose from four designs to reduce compliance, replace mechanical linkages and create a better fit for your application.





Control Interface Options: EtherCAT, MECHATROLINK, Analog

FOOD GRADE MOTORS

High-performance FDA approved motors

Yaskawa now offers food grade servo motors that integrate seamlessly with the Sigma-7 line of SERVOPACKs.

These FDA approved white epoxy painted high performance motors are ideal for food packaging equipment.

They are capable of withstanding repeated high pressure wash down and they have a smooth housing to minimize entrapment areas.



FEATURES

- FDA approved white epoxy coating
- · Finless extruded aluminum housing
- IP66 sealing (high pressure wash down)
- UL (cRUus), CE, RoHS
- Stainless steel shaft



- 200 V / 400 V windings
- 24 V holding brake option
- 1.3 to 24 Nm of continuous torque
- Hiperface multi-turn absolute encoder



HYGIENIC STAINLESS MOTORS

For demanding washdown environments

Yaskawa now offers a wide range of hygienic stainless servo motors for use with the Sigma-7 line of SERVOPACKS.

These stainless steel motors are designed for demanding wash down environments and are ideal for applications in food and beverage processing equipment. They adhere to the EHEDG hygienic standard.









FEATURES

- 316/316L stainless steel housing, max corrosion resistance
- Smooth finish with no sharp inside corners
- IP66 for continuous flood while in operation and complete protection from dust
- IP69/IP69k for high pressure, high temperature while not in operation
- · EHEDG, UL (cRUus), CE, RoHS
- Stainless steel shaft
- Two frame sizes
- 200 V / 400 V windings
- 24 V holding brake option
- 2.4 to 3.2 Nm of continuous torque
- Hiperface multi-turn absolute encoder







SINGULAR CONTROL™

Simplify engineering design, maintenance and training, while reducing your development and machine commissioning time

A Better Way to Control Automated Motion

Tired of hiring expensive programming experts to implement a robot, or of rewriting machine code every time you integrate a new mechanism?

Then you're ready for Singular Control™, one hardware platform, one software tool, one programming standard and one vendor for everything in motion automation. Yaskawa understands.

That's why we created Singular Control, and why we're putting it to work to make your job easier.





POWER FOR THE REST OF US

If you're familiar with standard ladder logic and function block programming, welcome to Singular Control.

Now you can program every component in a complete automation system: servo systems, variable frequency drives, and robots.

- Manage every system component with one software package, running on one MP3300iec machine controller.
- Migrate a motion application from servos to robots and back again, without changing application code.
- Do it all with the IEC 61131-3 programming your team already knows and is comfortable using.





SOFTWARE

FOR EVERYTHING IN MOTION

- SERVO SYSTEMS
- ROBOTS
- VARIABLE FREQUENCY DRIVES
- LOGIC CONTROL

ROBOTICS PORTFOLIO

FAST. FLEXIBLE. RELIABLE.

Our full suite of material handling robots make it easy to integrate the ideal solution for your most challenging applications

Designed to optimize material handling operations from beginning to end, Yaskawa robots deliver exceptional speed and precision.

Whether your focus is food/beverage, pharmaceutical, consumer products or specialty items, our full suite of products and technologies make it easy to configure, program and integrate an ideal solution to meet your production goals.

HIGH SPEED PICKING

Perfect your primary operations with our extremely accurate and nimble picking robots.



MotoMini

- 0.5 kg payload
- 350 mm horizontal reach
- · 495 mm vertical reach



MPP3 Series (Delta)

- 3 kg payload, 150 cpm
- 800 1,300 mm horizontal reach
- 300 mm 601 mm z-stroke
- IP67-rated body, NSF-H1 certified food-grade lubricants



SG Series (SCARA)

- · 3 6 kg payload
- · 400 650 mm radial reach
- 200 210 mm z-stroke

COLLABORATIVE

Highly versatile and portable, HC-series cobots are ideal for a variety of tasks including machine tending, material handling, packaging and light assembly.



HC10XP/HC20XP

- $10 \, \text{kg} / 20 \, \text{kg payload}$
- 1,200 mm / 1,700 mm max. reach
- IP67-rated body, NSF-H1 certified food-grade lubricants

PART HANDLING AND TRANSFER

Automate your secondary operations with our versatile, high-speed handling robots



GP Series

- 4.0 600 kg payloads
- 550 3518 mm horizontal reach
- 1008 5622 mm vertical reach



MH Series

- 2.0 900 kg payloads
- 532 4683 mm horizontal reach
- 804 6209 mm vertical reach

PALLETIZING

Move boxes and load pallets with greater consistency and ease using our efficient palletizing robots..



MPK/MPL Series

- 2.0 800 kg payloads
- 900 3159 mm horizontal reach
- 1551 3291 mm vertical reach
- IP67-rated body, NSF-H1 certified
- food-grade lubricants



PL Series

- 80 500 kg payloads
- · 2061 3159 mm horizontal reach
- 3024 3291 mm vertical reach

CUSTOM SOLUTIONS FOR CUSTOMER NEEDS

ENGINEERED SERVICES GROUP

Our experts in automation and machine control are ready to design and build whatever is necessary to make new automation ideas possible.

Yaskawa is known for creating exceptional motion automation components. It is only natural to back up this reputation with an exceptional ability to help customers put them to use. Our capabilities range from custom enclosures, panels and cables to complete retrofits and electromechanical assemblies.



Equipped to Handle Every Facet of Automated Systems

Our A-to-Z capability includes development of mechanical systems and control architecture, panel design, wiring, mechanical design and assembly ...all the way to shipping, stocking and fulfillment.

Whether you are looking to outsource some or all of the control system manufacturing for a new machine design or seeking a turnkey retrofit of existing equipment, Yaskawa Engineered Systems Group is your one stop for integration of the best automation products in the industry.



CUSTOM CABLES



Plug and Play Cables for any Equipment!

Yaskawa Engineered Systems Group can provide everything from connectors and raw wire to complete wiring harness.

- Custom lengths
- Complete harnesses
- Connector installations
- Armored and special specification cables
- Conduit
- JIT / Stocking program

CUSTOM ENCLOSURES AND PANELS

Custom without Complexity

Every aspect of control enclosure manufacturing is covered by Engineered Systems, from design and component selection to cabinet manufacturing, wiring and preparation for final installation.

Combine top quality Yaskawa control components, with hardware, cabinetry and connectors to match. Enjoy Yaskawa performance without the complexity of panel design.



SELECTION GUIDE

Machine Controllers

CONTROLLER HARDWARE

Des	cription	Part Number	Notes			
MP3300iec	CPU Module	PMC-U-MP33⊠□□	⊠: CPU Options O: Standard IMI CPU 1: Standard RJ45 CPU 3: Medium IMI CPU 4: Medium RJ45 CPU 5: High IMI CPU 6: High RJ45 CPU □: Maximum number of MECHATROLINK Axes: O4:4 08: 8 20:20 32:32 62:62 (Note: Standard CPU up to 20 axes, Medium CPU in 20 and 32 axes, High CPU in 32 and 62)			
	Power and Option Rack	JEPMC-BU330□-E	□: Number of slots: 4: 1 slot DC 3: 3 slots DC 2: 8 slots DC 1: 8 slots AC			

CONTROLLER SOFTWARE AND NETWORK COMPONENTS

D	escription	Part Number	Notes		
MotionWorks IEC Professional Software		PDE-U-IE3Px	Software Version: 3	x: License Type: E: Electronic • H: Floating License	
Software	MotionWorks IEC OPC Server	PDE-U-OP2Px	Software Version 2	x: Licenses: A:1 B:5 C:10 • D:20 E: Electronic	
Option Cards (for MP3200iec, MP3300iec, MP2300Siec, MP2310iec)		JAPMC-AN2300	Analog Inputs (AI-01)	(8) channels; +/- 10 V @ 16-bit resolution @ 20 k Ω or 4-20 mA @ 15-bit @ 250 Ω	
		JAPMC-AN2310	Analog Outputs (AO-01)	(4) channels; +/- 10 V @ 16-bit resolution; 5 mA max load current	
		JAPMC-D02300	Output Module (DO-01)	(64) 24 VDC sinking outputs; 100 mA/output	
		JAPMC-I02300-E	I/O Module (LIO-01)	(16) 24 VDC sinking or sourcing inputs; (16) 24 VDC sinking outputs; IOOmA/output; (1) Encoder Counter; A/B/C channels; differential; latch response time varies based on input used; max frequency 4 MHz	
		JAPMC-IO2301-E	I/O Module (LIO-02)	(16) 24 VDC sinking or sourcing inputs; (16) 24 VDC sourcing outputs; IOO mA/output; (1) Encoder Counter; A/B/C channels; differential; latch response time varies based on input used; max frequency 4 MHz	
		JAPMC-IO2303	I/O Module (LIO-04)	(32) 24 VDC sinking or sourcing inputs; (32) 24 VDC sinking outputs; 100 mA/output	
		JAPMC-102304	I/O Module (LIO-05)	(32) 24 VDC sinking or sourcing inputs; (32) 24 VDC sourcing outputs; 100 mA/output	
		JAPMC-I02305-E	Multi-Function (LIO-06) I/O Option Module	(8) 24VDC sinking or sourcing inputs; (8) 24 VDC sinking outputs; 100 mA/output; (1) Encoder Counter; A/B/C channels; differential; (1) Analog input -10 to +10 V 16 bits; (1) Analog Output -10 to +10 V 16 bits	
		CBK-U-MP2A-	For LIO-01/02	□ : Cable Length:: A5: 0.5 m 01: 1.0 m 03: 3.0 m	
Terminal B	lock Conversion Kits	CBK-U-MP2B-□□	For LIO-04/05/06/ MP2600iec	□□: Cable Length:: A5: 0.5 m 01: 1.0 m 03: 3.0 m	
		SBK-U-VBA-	For SGD7 Servo Amp- CN1	□□: Cable Length:: • A5: 0.5 m 01: 1.0 m 03: 3.0 m	

SLIO Modules

DIGITAL INPUT MODULES

021-1BB00 2 inputs Y Y 021-1BB10 2 fast inputs; Input filter time delay parameterizable 2 μs - 4 ms Y Y 021-1BD00 4 inputs Y Y 021-1BD10 4 fast inputs; Input filter time delay parameterizable 2 μs - 4 ms Y Y 021-1BD40 4 inputs; Connect 2/3-wire Y Y 021-1BD50 4 inputs; Active low input Y Y 021-1BD70 4 inputs; Time stamp N N	
021-1BB10 time delay parameterizable 2 μs - 4 ms Y Y 021-1BD00 4 inputs Y Y 021-1BD10 4 fast inputs; Input filter time delay parameterizable 2 μs - 4 ms Y Y 021-1BD40 4 inputs; Connect 2/3-wire Y Y 021-1BD50 4 inputs; Active low input Y Y 021-1BD70 4 inputs; Time stamp N N	
4 fast inputs; Input filter time delay parameterizable 2 μs - 4 ms 021-1BD40 4 inputs; Connect 2/3-wire 7 7 921-1BD50 4 inputs; Active low input 7 9 9 9 9 9 9 9 9 9 9 9 9 9 9 9 9 9 9	
021-1BD10 time delay parameterizable 2 μs - 4 ms Y Y 021-1BD40 4 inputs; Connect 2/3-wire Y Y 021-1BD50 4 inputs; Active low input Y Y 021-1BD70 4 inputs; Time stamp N N	
021-1BD50 4 inputs; Active low input Y Y 021-1BD70 4 inputs; Time stamp N N	
O21-1BD70 4 inputs; Time stamp N N	
Timpates, Time Stamp	
021-1BF00 8 inputs Y Y	
021-1BF01 8 inputs; 0.5 ms Y Y	
021-1BF50 8 inputs; Active low input Y N	
021-1DF00 8 inputs; Diagnosis of wiring errors	
021-1SD00 4 inputs; Safety N N	
021-1BH00 16 Inputs Y Y	

DIGITAL OUTPUT MODULES

Material Number	Description	E/IP Support	M-III Support
022-1BB00	2 outputs; Output current 0.5 A	Υ	Υ
022-1BB90	2 outputs; PWM	Υ	Υ
022-1BD00	4 outputs; Output current 0.5 A	Υ	Υ
022-1BD20	4 outputs; Output current 2 A	Υ	Υ
022-1BD50	4 Low-Side outputs; Output current 0.5 A	Υ	Υ
022-1BD70	4 outputs; Time stamp, Output current 0.5 A	N	N
022-1BF00	8 outputs; Output current 0.5 A	Υ	Υ
022-1BF50	8 Low-Side outputs; Output current 0.5 A	Υ	Υ
022-1HB10	2 relay outputs; DC 30 V / AC 230 V; Output current 3 A	Υ	Υ
022-1HD10	4 relay outputs; DC 30 V / AC 230 V; Output current 1.8 A	Υ	Υ
022-1DF00	8 outputs; Output current: 0.5 A; Diagnosis of wiring errors	Υ	Υ
022-1SD00	4 outputs; Safety; Output current 0.5 A	N	N
022-1BH00	16 outputs, Output current 0.5 A	Υ	Υ

ANALOG INPUT MODULES

Material Number	Description	E/IP Support	M-III Support
031-1BB10	2 inputs 12-Bit; Current 4-20 mA; 2 wire	Υ	Υ
031-1BB30	2 inputs 12-Bit; Voltage 0-10 V	Υ	Υ
031-1BB40	2 inputs 12-Bit; Current O(4)-20 mA	Υ	Υ
031-1BB60	2 inputs 12-Bit; Current 4-20 mA; 2 wire	Υ	Υ
O31-1BB7O	2 inputs 12-Bit; Voltage -10 V to +10 V	Υ	Υ
031-1BB90	2 inputs 16-Bit;Thermocouple; Voltage -80 mV to +80 mV	Υ	Υ
031-1BD30	4 inputs 12-Bit; Voltage 0-10 V	Υ	Υ
031-1BD40	4 inputs 12-Bit; Current O(4)-20 mA	Υ	Υ
031-1BD70	4 inputs 12-Bit; Voltage -10 V to +10 V	Υ	Υ
031-1BD80	4 inputs 16-Bit; 0-3000 Ω resistance; Resistance measurement with 2, 3, and 4-wires	Υ	N
031-1BF60	8 inputs 12-Bit; Current O(4)-20 mA	Υ	N
031-1BF74	8 inputs 12-Bit; Voltage -10 V to +10 V	Υ	N
031-1CB30	2 inputs 16-Bit; Voltage 0-10 V	Υ	Υ
031-1CB40	2 inputs 16-Bit; Current 0(4)-20 mA	Υ	Υ
031-1CB70	2 inputs 16-Bit; Voltage -10 V to +10 V	Υ	Υ
031-1CD30	4 inputs 16-Bit; Voltage 0-10 V	Υ	Υ
031-1CD35	4 inputs 16-Bit; Voltage 0-10 V	Υ	Υ
031-1CD40	4 inputs 16-Bit; Current O(4)-20 mA	Υ	Υ
031-1CD45	4 inputs 16-Bit; Current 0(4)-20 mA	Υ	Υ
031-1CD70	4 inputs 16-Bit; Voltage -10 V to +10 V	Υ	Υ
031-1LB90	2 inputs 16-Bit; Thermocouple; Voltage -80 mV to +80 mV; Requires less parameter bytes than module 031-1BB90	Y	Y
031-1LD80	4 inputs 16-Bit; 0-3000 ohm resistance; Resistance measurement with 2, 3, and 4-wires; Requires less parameter bytes than module 031-1BD80	Υ	N
031-1CA20	Load Cell 16 (24)-Bit; 4 or 6 wire	Υ	Υ
031-1PA00	Energy Measure Terminal; 3Ph 230/400V 1A	Υ	Υ
031-1PA10	Energy Measure Terminal; 3Ph 230/400V 1/5A	Υ	Υ

SLIO Modules

ANALOG OUTPUT MODULES

Material Number	Description	E/IP Supoort	M-III Support
032-1BB30	2 outputs 12-Bit; Voltage 0-10 V	Υ	Υ
032-1BB40	2 outputs 12-Bit; Current O(4)-20 mA	Υ	Υ
032-1BB70	2 outputs 12-Bit; Voltage -10 V to +10 V	Υ	Υ
032-1BD30	4 outputs 12-Bit; Voltage 0-10 V	Υ	Υ
032-1BD40	4 outputs 12-Bit; Current O(4)-20mA	Υ	Υ
032-1BD70	4 outputs 12-Bit; Voltage -10 V to +10 V	Υ	Υ
032-1CB30	2 outputs 12-Bit; Voltage 0-10 V	Υ	Υ
032-1CB40	2 outputs 16-Bit; Current O(4)-20 mA	Υ	Υ
032-1CB70	2 outputs 16-Bit; Voltage -10 V to +10 V	Υ	Υ
032-1CD30	4 outputs 16-Bit; Voltage 0-10 V	Υ	Υ
032-1CD40	4 outputs 16-Bit; Current O(4)-20mA	Υ	Υ
032-1CD70	4 outputs 16-Bit; Voltage -10 V to +10 V	Υ	Υ

POTENTIAL DISTRIBUTOR MODULES

Material Number	Description	E/IP Supoort	M-III Support
001-1BA00	8 x DC 24 V clamps	Υ	Υ
001-1BA10	8 x DC 0 V clamps	Υ	Υ
001-1BA20	4 x DC 24 V; 4 x DC 0 V clamps	Υ	Υ

POWER MODULES

Material Number	Description	E/IP Supoort	M-III Support
007-0AA00	Power supply DC 24 V, 10 A; (Only electronic modules as spare part of PLC and interface module)	Υ	Υ
007-1AB00	Power supply DC 24 V, 10 A; Reverse polarity protection; Overvoltage protection	Υ	Υ
007-1AB10	Power supply DC 24 V, 4 A; Power supply DC 24 V for bus supply 5 V, 2 A; Reverse polarity protection; Overvoltage protection	Υ	Υ

INTERFACE MODULES

Material Number	Description	MWiec Support
053-1IP01	EtherNet/IP-Slave; 2-Port Switch RJ45 100BaseTX full duplex; IO configuration via fieldbus; Up to 64 peripheral modules	Υ
053-1ML00	MECHATROLINK-III slave; Transfer rate 100 Mbit/s; Up to 64 peripheral modules	Υ

FUNCTION MODULES

Material Number	Description	E/IP Supoort	M-III Support
050-1BA00	Counter Module; 1 Counter 32-Bit (AB), DC 24V	Υ	Υ
050-1BA10	Counter Module; 1 Counter 32-Bit (AB); DC 5V (difference signal)	Y	Υ
050-1BB00	Counter Module; 2 Counter 32-Bit (AB); DC 24V	Υ	Υ
050-1BB30	Counter Module Eco; 2 Counter 32-Bit (AB); DC 24V	Υ	Υ
050-1BB40	Frequency Measurement; 2 Channels 24-Bit; DC 24V	Υ	Υ
050-1BS00	SSI-Encoder; Master or Slave Mode; Encoder Frequency 125 kHz - 2 MHz; µs time stamp for encoder value	N	Υ
054-1BA00	Stepper Module; 1-channel with feedback; 4 inputs/ outputs DC 24V	Υ	N
054-1CB00	DC Motor Module, 2-channel with feedback; 4 inputs/ outputs DC 24V	Υ	Ν
054-1DA00	Pulse Train Output Module; 1-channel RS422 w/ feedback; 4 configurable inputs/ outputs	Υ	N

Sigma Series Servo Products

SIGMA-7 ROTARY SERVO MOTOR / SERVOPACK COMBINATIONS

					Rated	Rotary	Inertia	Sigma-7 SERVOPACK Model			
Rotary Servom	otor Model	Rated Output	Rated Torque	Peak Torque	(Max) Speed	abs. enc. w/ battery	battery- less abs. enc.	100V/200V	200V	4	100V
			Nm	Nm	rpm	x10⁻⁴l	kg-m²	SGD7S-	SGD7W-	SGD7S-	SGD7W-
SGMMV	SGMMV-A1A	10 W	0.0318	0.0955	7000	0.00272					
(Low inertia,	SGMMV-A2A	20 W	0.0637	0.191	3000 (6000)	0.00466	-	R90A, R90F	1R6A, 2R8A	2R9E	-
ultra-low capacity)	SGMMV-A3A	30 W	0.0955	0.286	(0000)	0.00668		1R6A, 2R1F			
	SGM7J-A5A	50 W	0.159	0.557		0.0395	0.0410	R70A, R70F			
	SGM7J-01A*	100 W	0.318	1.11		0.0659	0.0674	R90A, R90F	1R6A, 2R8A	-	-
	SGM7J-C2A	150 W	0.477	1.67		0.0915	0.0930	1R6A, 2R1F			0000
SGM7J* (Medium inertia,	SGM7J-02□*	200 W	0.637	2.23	3000	0.263	0.264		2R8A, 5R5A,	1R9D	2R6D
high speed)	SGM7J-04□*	400 W	1.27	4.46	(6000)	0.486	0.487	2R8A, 2R8F	7R6A		2R6D, 5R4D
	SGM7J-06A	600 W	1.91	6.69		0.800	0.801	5R5A	5R5A, 7R6A	-	-
	SGM7J-08□*	750 W	2.39	8.36		1.59	1.59	OROA	SKSA, 7KSA	3R5D	2R6D, 5R4D
	SGM7J-15D*	1.5 kW	4.77	14.3		4.02	4.02	N/A	N/A	5R4D	5R4D
	SGM7A-A5A	50 W	0.159	0.557		0.0217	0.0232	R70A, R70F	1R6A, 2R8A		
	SGM7A-01A*	100 W	0.318	1.11		0.0337	0.0352	R90A, R90R	,	-	-
	SGM7A-C2A	150 W	0.477	1.67		0.0458	0.0473	1R6A, 2R1F	1R6A, 2R8A		0000
	SGM7A-02□*	200 W	0.637	2.23		0.139	0.140		ODOA EDEA	1R9D	2R6D
	SGM7A-04□*	400 W	1.27	4.46		0.216	0.217	2R8A, 2R8F	2R8A, 5R5A, 7R6A	IKSD	2R6D, 5R4D
	SGM7A-06A	600 W	1.91	6.69		0.315	0.316	5R5A	5R5A, 7R6A	-	-
SGM7A * (Low inertia,	SGM7A-08□*	750 W	2.39	8.36	3000	0.775	0.776	OROA	JRJA, / RJA	3R5D	2R6D, 5R4D
high speed)	SGM7A-10□*	1.0 kW	3.18	11.1	(6000)	0.971	0.972	120A		5R4D	5R4D
	SGM7A-15□*	1.5 kW	4.90	14.7		2.00	2.00	1001		00.40	
	SGM7A-20□*	2.0 kW	6.36	19.1		2.47	2.47	180A		8R4D	
	SGM7A-25□* SGM7A-30□*	2.5 kW 3.0 kW	7.96 9.80	23.9 29.4		3.19 7.00	3.19 7.00	200A	-	120D	
	SGM7A-40A*	4.0 kW	12.6	37.8		9.60	9.60				-
	SGM7A-50□*	5.0 kW	15.8	47.6		12.3	12.3	330A		170D	
	SGM7A-70□*	7.0 kW	22.3	54.0		12.3	12.3	550A		_	
	SGM7P-01A	100 W	0.318	0.955		0.0592		R90A, R90F	1R6A, 2R8A	-	
SGM7P	SGM7P-02A	200 W	0.637	1.91		0.263		2R8A, 2R8F 5R5A	2R8A, 5R5A,		
(Medium inertia,	SGM7P-04A	400 W	1.27	3.82	3000 (6000)	0.409	-		7R6A		-
flat type)	SGM7P-08A	750 W	2.39	7.16	(0000)	2.10			5R5A, 7R6A		
	SGM7P-15A	1.5 kW	4.77	14.3		4.02		120A	-		
	SGM7G-03A	300 W	1.96	5.88		2.48	2.48	3R8A	5R5A, 7R6A	-	-
	SGM7G-05□*	450 W	2.86	8.92		3.33	3.33	7004		1R9D	2R6D, 5R4D
	SGM7G-09□*	850 W 1.3 kW	5.39 8.34	14.2 23.3		13.9 19.9	13.9 19.9	7R6A 120A	7R6A	3R5D 5R4D	5R4D 5R4D
5C\ 47C *	SGM7G-13□* SGM7G-20□*	1.5 kW	11.5	28.7		26.0	26.0	120A 180A		8R4D	JK4D
SGM7G * (Medium inertia,	SGM7G-20□*	2.9 kW	18.6	45.1	1500	46.0	46.0			120D	
large torque)	SGM7G-44□*	4.4 kW	28.4	71.6	(3000)	67.5	67.5	330A		170D	
	SGM7G-55□*	5.5 kW	35.0	87.6		89.0	89.0	470A	-	210D	-
	SGM7G-75□*	7.5 kW	48.0	119		125	125	550A		260D	
	SGM7G-1A□	11 kW	70.0	175		242	242	590A		280D	
	SGM7G-1E□	15 kW	95.4	224		303	303	780A		370D	
	M431-NN0□	1.4 Nm	1.38	4.00	5500 (6000)	0.7		5R5A		3R5D	
Food Grade	M433-MN0□	3.7 Nm	3.72	10.75	5000 (6000)	1.7	_	120A, 180A	-	5R4D, 8R4D	_
	M443-KN0□	5.5 Nm	5.50	15.50	5000 (5775) 2500	5.1		330A		170D	
	M465-GN0□	24.8 Nm	24.85 /0.00		(3750) 5500	44.0		470A		210D	
Hygienic Stainless	M532-GK07□	2.4 Nm	2.4	7.2	(6000)	1.16	-	5R5A	-	5R4D	-
	M542-GK07□	3.2 Nm	3.2	8.8	(4000)	2.62		7R6A		3R5D	

^{*} These motors also available as gear motors with gear ratios of 3:1, 5:1, 10:1, 25:1 or 50:1 gear ratios

Sigma Series Servo Products

SIGMA-5 ROTARY SERVO MOTOR / SERVOPACK COMBINATIONS

The following series motors include models that are only compatible with Sigma-5 SERVOPACKS.

					- 1 10/ X		Sigmo	1-5 SERVOPACK	Model
Rotary Servo	motor Model	Rated Output	Rated Torque	Peak Torque	Rated (Max) Speed	Rotary Inertia*	24 VDC / 48 VDC	200V	400V
			Nm	Nm	rpm	x10⁻⁴kg-m²	SGDV-	SGDV-	SGDV-
	SGMMV-B3E	3.3 W	0.0105	0.0263		0.000441	1R7E		
SGMMV	SGMMV-B5E	5.5 W	0.0175	0.0438	3000 (6000)	0.000796		-	-
Sigma-Mini	SGMMV-B9E	11 W	0.0350	0.0875		0.00221			
(Low inertia, ultra-low capacity)	SGMMV-A1□	10 W	0.0318	0.0955		0.00272		R90F, R90A	
uitiu-iow capacity)	SGMMV-A2□	20 W	0.0637	0.191	3000 (6000)	0.00466	2R9E	ROOF, ROOA	-
	SGMMV-A3□	30 W	0.0955	0.286	0.00668			2R1F, 1R6A	
SGMVV-22	SGMVV-22BA□B		140	350	1500 (2000)	366 (451)		121H	-
	SGMVV-22BD□B	22 kW		330	1000 (2000)	300 (431)		-	750J
	SGMVV-22BA□D		262	526	800 (1300)	705 (775)		121H	-
	SGMVV-22BD□D			020	000 (1000)	700 (770)		-	750J
	SGMVV-3ZBA□B		101	191 478	1500 (2000)	498 (583)		161H	-
	SGMVV-3ZBD□B	30 kW	191			490 (303)		-	750J
SGMVV	SGMVV-3ZBA□D	OO KVV	358	752	800 (1300)	1290 (1448)		161H	-
(Large Capacity,	SGMVV-3ZBD□D		330	752	000 (1000)	1290 (1440)	-	-	750J
Medium inertia)	SGMVV-3GBA□B		236	589	1500 (2000)	595 (665)		201H	-
	SGMVV-3GBD□B	37 kW	200	503	1000 (2000)	333 (303)		-	101J
	SGMVV-3GBA□D	07 KVV	442	930	800 (1300)	1564 (1722)		201H	-
	SGMVV-3GBD□D		442	330	300 (1300)	1004 (1722)		-	101J
	SGMVV-4EBD□B	45 kW	286	715	1500 (2000)	1071 (1229)		_	131J
	SGMVV-4EBD□D	40 KW	537	1182	800 (1300)	1804			IJIJ
	SGMVV-5EBD□B	55 kW	350	875	1500 (2000)	1290 (1448)		-	131J

^{*:} Rotary inertia values in parentheses indicate models with holding brakes.

DIRECT DRIVE SERVO MOTOR / SERVOPACK COMBINATIONS

Direct Drive Servomotor Model		Outer Diameter	Rated Output	Rated Torque	Peak Torque	Rated (Max) Speed	Rotary Inertia	Sigma-7 SERVOPACK Model	
		mm	w	Nm	Nm	rpm	x10 ⁻⁴ kg-m ²	SGD7S-□□□□ *	
	SGM7D-30F	264	188	30.0	50.0	60 (72)	960		
	SGM7D-58F		364	58.0	100		1190	120A	
	SGM7D-90F		565	90.0	150		1420		
	SGM7D-1AF		691	110	200		1670		
	SGM7D-01G		16	1.30	4.00	100 (150)	55.0	0004 0005	
SGM7D	SGM7D-05G		63	5.00	6.00	120 (150)	75.0	2R8A, 2R8F	
(With core, outer rotor)	SGM7D-08G		101	8.00	15.0		120		
	SGM7D-18G	160	226	18.0	30.0	120 (144)	150		
	SGM7D-24G		302	24.0	45.0		190	120A	
	SGM7D-34G		320	34.0	60.0	90 (144)	230		
	SGM7D-45G		565	45.0	75.0	120 (144)	270		
	SGM7D-03H	116	38	3.00	4.00	120 (150)	25.0	2R8A, 2R8F	

 $[\]hbox{*: Note: Use SGM7D servo motor in combination with FT-Specification SERVOPACK. The following SERVOPACK models can be used:}$

DIRECT DRIVE SERVO MOTOR / SERVOPACK COMBINATIONS (CONT.)

Direct Drive Se	rvomotor Model	Outer Diameter	Rated Output	Rated Torque	Peak Torque	Rated (Max) Speed	Rotary Inertia	Sigma-7 SER\	/OPACK Model
		mm	W	Nm	Nm	rpm	x10⁻⁴ kg-m²	SGD7S-□□□□*	SGD7W-□□□□
	SGM7D-28I		264	28.0	50.0	90 (108)	1800		
	SGM7D-70I		440	70.0	100		2000		
	SGM7D-1ZI	264	628	100	150	60 (72)	2300	120A	
	SGM7D-1CI	204	817	130	200		2850	IZOA	
	SGM7D-2BI		691	220	300	30 (60)	3400		
	SGM7D-2DI		754	240	400	30 (48)	4000		
	SGM7D-06J		75	6.00	8.00		150		
SGM7D	SGM7D-09J		113	9.00	15.0	120 (144)	210		
(With core,	SGM7D-18J	150	226	18.0	30.0	.20 ()	240	120A	-
outer rotor)	SGM7D-20J		251	20.0	45.0		260		
	SGM7D-38J		358	38.0	60.0	90 (144)	330		
	SGM7D-02K		52	2.06	5.00		60.0		
	SGM7D-06K	107	151	6.00	10.0	240 (360)	240 (360) 70.0	2R8A, 2R8F	-
	SGM7D-08K		201	8.00	15.0		80.0		
	SGM7D-06L		113	6.00	10.0		220	2R8A, 2R8F	
	SGM7D-12L	224	226	12.0	20.0	180 (216)	220	Zito, t, Zitoi	-
	SGM7D-30L		565	30.0	40.0		370	120A	
	SGM7F-02A		63	2	6		8.04	2R8A, 2R1F	
	SGM7F-05A	100	157	5	15	300 (600)	14.5	21(0) (, 21(1)	2R8A
	SGM7F-07A		220	7	21		19.3	2R8A, 2R8F	
	SGM7F-04B		126	4	12		16.2	2R8A, 2R8F	2R8A
SGM7F	SGM7F-10B	135	314	10	30	300 (600)	25.2	Zito, t, Zitoi	211071
Small- capacity	SGM7F-14B		440	14	42		36.9	5F	R5A
(With core,	SGM7F-08C		251	8	24	300 (600)	56.5	2R8A, 2R8F	2R8A
inner rotor)	SGM7F-17C	175	534	17	51	200 (200)	78.5	5F	R5A
	SGM7F-25C		785	25	75	300 (500)	111	7F	R6A
	SGM7F-16D		503	16	48	300 (600)	178	5R5A	
	SGM7F-35D	230	1100 / 1000	35	105	300 / 270 (400)	276	7R6A, 120A	7R6A
	SGM7F-45M		707	45	135		388	7F	R6A
SGM7F	SGM7F-80M	280	1260	80	240	150 (300)	627	120A	-
Medium- capacity	SGM7F-1AM		1730	110	330		865	180A	-
(With core,	SGM7F-80N		1260	80	240	150 (300)	1360	120A	
inner rotor)	SGM7F-1EN	360	2360	150	450	150 (250)	2470	200A	-
	SGMCS-2ZN		3140	200	600	(,	3060		
	SGM7E-02B		42	2.0	6.0		28		
	SGM7E-05B	135	105	5.0	15	200 (500)	51	2R8A, 2R1F	2R8A
	SGM7E-07B		147	7	21		77		
	SGM7E-04C		84	4.0	12	200 (500)	77		
SGM7E (Coreless,	SGM7E-10C	175	209	10	30	200 (400)	140	2R8A, 2R8F	2R8A
inner rotor)	SGM7E-14C		293	14	42	200 (300)	220		
	SGM7E-08D		168	8.0	24	200 (500)	285		
	SGM7E-17D	230	356	17	51	200 (350)	510	2R8A, 2R8F	2R8A
	SGM7E-25D		393	25	75	150 (250)	750		
	SGM7E-16E	290	335	16	48	200 (500)	930	5F	R5A
	SGM7E-35E		550	35	105	150 (250)	1430	0.	

^{*:} Note: Use SGM7D servo motor in combination with FT-Specification SERVOPACK. The following SERVOPACK models can be used:

44

[•] SGD7S-00000A000F820

[•] SGD7S-00000A000F830

[•] SGD7S-00000A000F820

[•] SGD7S-00000A000F830

Sigma Series Servo Products

LINEAR SERVO MOTOR / SERVOPACK COMBINATIONS

Linear Servomotor Model		Rated Force	Peak Force	Rated (Max) Speed	Moving Coil Mass	Sigma-7 SER\	OPACK Model	
		N	N	m/s	kg	SGD7S-□□□□	SGD7W-□□□□	
	SGLGW-30A050C	12.5	40	1 E (E O)	0.10	R70A, R70F	400.	
	SGLGW-30A080C	25	80	1.5 (5.0)	0.15	DOOA DOOF		
	SGLGW-40A140C	47	140		0.34	R90A, R90F	1R6A	
	SGLGW-40A253C	93	280	2.0 (5.0)	0.60	1R6A, 2R1F		
SGLG	SGLGW-40A365C	140	420		0.87	2R8A, 2R8F	2R8A	
(Coreless, vith standard	SGLGW-60A140C	70	220		0.42	1R6A, 2R1F	1R6A	
nagnetic way)	SGLGW-60A253C	140	440	2.3 (4.8)	0.76	2R8A, 2R8F	2R8A	
	SGLGW-60A365C	210	660		1.1	5R5A		
	SGLGW-90A200C	325	1300	1.8 (4.0)	2.2	120A		
	SGLGW-90A370C	550	2200	15(40)	3.6	180A	-	
	SGLGW-90A535C	750	3000	1.5 (4.0)	4.9	200A		
	SGLGW-40A140C	57	230		0.34	1R6A, 2R1F	1R6A	
	SGLGW-40A253C	114	460		0.60	2R8A, 2R8F	2R8A	
SGLG (Coreless,	SGLGW-40A365C	171	690		0.87	3R8A	5R5A	
ith high-force nagnetic way)	SGLGW-60A140C	85	360	1.0 (4.2)	0.42	1R6A, 2R1F	1R6A	
agnetic way)	SGLGW-60A253C	170	720		0.76	3R8A	5R5A	
	SGLGW-60A365C	255	1080		1.1	7R	16A	
	SGLFW2-30□070A	45	135		0.50		1R6A, 2RD	
	SGLFW2-30□120A	90	270		0.90	1R6A, 2R1F, 1R9D		
		180	540	4.0 (5.0)		3R8A, 1R9D	2R6D	
	SGLFW2-30□230A	170	500		1.7	2R8A, 2R8F	2R8A	
	SGLFW2-45□200A	280	840		2.9	5R5A, 3R5D	5R5A, 2R6D	
SGLF2			1680	4.0 (4.5)		180A, 8R4D		
(with F-type iron core)	SGLFW2-45□380A	560	1500		5.5			
	SGLFW2-90□200A	560	1680		5.3	120A, 5R4D		
	SGLFW2-90□380A	1120	3360	4.0 (4.0)	10.1	200A	-	
	SGLFW2-90□560A	1680	5040		14.9	330A		
	SGLFW2-1D□380A	1680	5040		14.6	200A		
	SGLFW2-1D□560A	2520	7560	2.0 (2.5)	21.5	330A		
	SGLFW-20A090A	25	86	5.0 (5.0)	0.70			
	SGLFW-20A120A	40	125	3.5 (5.0	0.90	1R6A, 2R1F	1R6A	
SGLF*	SGLFW-35A120A	80	220	2.5 (5.0)	1.3			
	SGLFW-35A230A	160	440	3.0 (5.0)	2.3	3R8A	5R5A	
(with F-type iron core)	SGLFW-50A200B	280	600		3.5	56	R5A	
	SGLFW-50A380B	500	1000	1.5 (5.0)	6.9			
	SGLFW-1ZA200B	560	1200	15(10)	6.4	120A	-	
	SGLFW-1ZA380B	1120	2400	1.5 (4.9)	12	200A		

 $^{{}^*\}textit{The SGLFW model is an earlier product. Select the SGLFW2 model when newly installing a linear servomotor to a machine.}\\$

46

LINEAR SERVO MOTOR / SERVOPACK COMBINATIONS (CONT.)

Linear Servomotor Model		Rated Force	Peak Force	Rated (Max) Speed	Moving Coil Mass	Sigma-7 SEF	RVOPACK Model	
		N	N	m/s	kg	SGD7S-□□□□	SGD7W-□□□□	
	SGLTW-20A170A		380		2.5	3R8A	5R5A	
	SGLTW-20A320A	250	760	3.0 (5.0)	4.6	7R6A		
	SGLTW-20A460A	380	1140		6.7	120A	-	
	SGLTW-35A170A	220	660	2.5 (5.0)	3.7	5	SR5A	
SGLT (with T-type	SGLTW-35A320A	440	1320		6.8	120A		
iron core) Standard models	SGLTW-35A460A	670	2000		10	180A		
	SGLTW-40A400B	670	2600	1.5 (3.1)	15	1004	_	
	SGLTW-40A600B	1000	4000	2.0 (3.1)	23	330A		
	SGLTW-80A400B	1300	5000	2.0 (2.5)	24	330A		
	SGLTW-80A600B	2000	7500	2.0 (2.5)	35	550A		
SGLT	SGLTW-35A170H	300	600	2.5 (4.8)	4.9	5	SR5A	
(with T-type iron core)	SGLTW-35A320H	600	1200	2.0 (4.8)	8.8	120A	-	
High-efficiency	SGLTW-50A170H	450	900	2.0 (3.2)	6.0	5	SR5A	
models	SGLTW-50A320H	900	1800	2.0 (3.1)	11	120A	-	

SIGMA TRAC II LINEAR STAGE / SERVOPACK COMBINATIONS

		Rated	Peak	Peak Rated (Max)		mum load	Moving Mass		SERVOPACK Model	
Linea	Linear Stage Model		Force	Force Speed		with brake	w/o with brake brake		SERVOFACRIMODE	
			N	m/s	kg	kg	kg	kg	SGD7S-□□□□	SGD7W-□□□□
	ST2F-A1A	45	135		3.3	2.5	2.3	3.1	1004 0015	1R6A
	ST2F-A2A	90	90 270	5.8	5.0	3.6	4.4	1R6A, 2R1F	IROA	
	ST2F-A3A	180	540		28.7	28.7	5.3	5.3	3R8A	
	312F-A3A	170	500	4.0 (5.0)	4.7	4.7	5.5	5.5	2R8A, 2R8F	2R8A, 2R8F
	ST2F-A1D	45	135		3.3	2.5	2.3	3.1 4.4	1R9D	2R6D
ST2F	ST2F-A2D	90	270		5.8	5.0	3.6			
Sigma Trac II	ST2F-A3D	180	540		28.7	28.7	5.3	5.3		
Linear Stages	ST2F-C1A	560	1680		116.5	114.5	15.5	15.5	120A	-
	ST2F-C2A	1120	3360		137.2	135.7	22.8	24.3	200A	-
	ST2F-C3A	1680	5040	4.0	327.0	324.4	33.0	35.6	330A	-
	ST2F-C1D	560	1680	(4.0)	116.5	114.5	13.5	15.5	5R4D	5R4D
	ST2F-C2D	1120	3360		137.2	135.7	22.8	24.3	120D	-
	ST2F-C3D	1680	5040		327.0	324.4	33.0	35.6	170D	-

YASKAWA.COM



Yaskawa is the leading global manufacturer of low and medium voltage variable frequency drives, servo systems, machine controllers and industrial robots. Our standard products, as well as tailor-made solutions, are well known and have a high reputation for outstanding quality and reliability.

YASKAWA

Yaskawa America, Inc. | Drives & Motion Division

1-800-YASKAWA | Email: info@yaskawa.com | yaskawa.com

Document No. BL.MTN.01 | 04/01/2024 | © 2021 Yaskawa America, Inc.